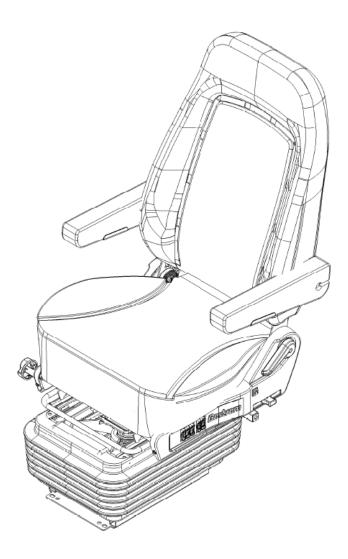


(OPTIONAL) DRIVER / PASSENGER SWIVEL, ADJUSTABLE ARMREST, AUTO LEVEL AND HEAT /VENT.

OPERATION AND SERVICE PARTS MANUAL

This seat conforms to FMVSS 207 and 302 in effect on the date of manufacture



HIGH PROFILE SEAT

CATALOG NO.

1204944-001 REV B

OPERATION WARNING

WARNING

SERIOUS INJURY MAY OCCUR IF HEAD CLEARANCE IS NOT ADEQUATE. BEFORE DRIVING OR RIDING IN VEHICLE, ENSURE THAT THERE IS ADEQUATE HEAD CLEARANCE AT THE MAXIMUM UPWARD TRAVEL OF SEAT. SEE OPERATION MANUAL.

To check for adequate head clearance, sit in the seat and slowly raise it to its maximum upward position (See Comfort Adjustments).

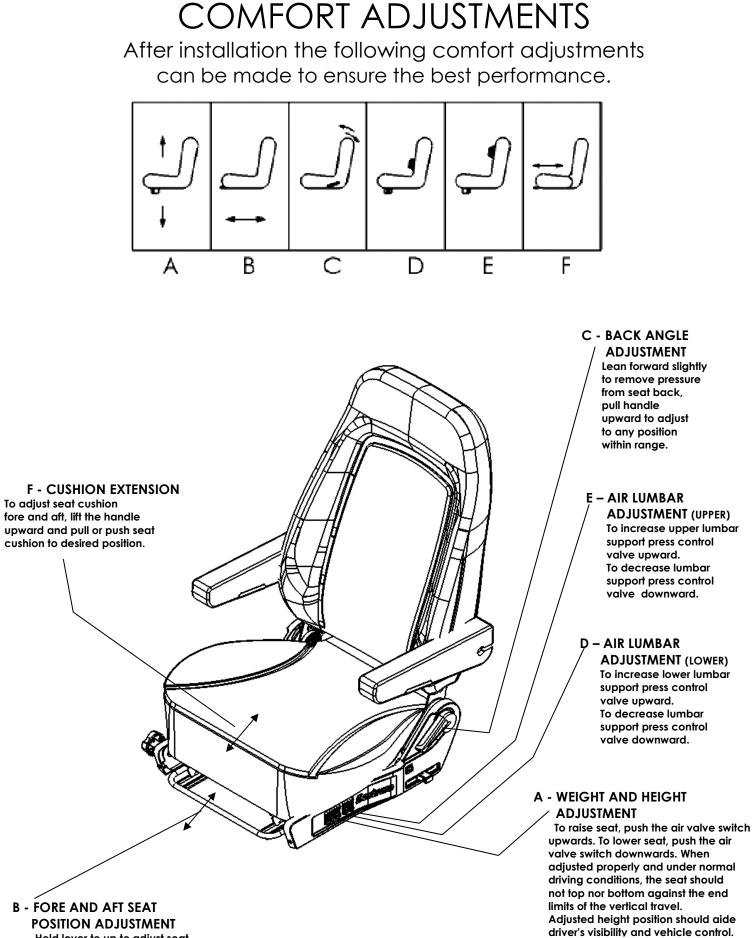
SEAT BELTS SHOULD BE WORN AT ALL TIMES WHEN OPERATING THE VEHICLE.

Federal Motor Vehicle Safety Standard

This seat conforms to Federal Motor Vehicle Safety Standards (FMVSS) 207 and 302 in effect on the date of manufacture.

It is the responsibility of the installer to ensure that the proper seat fastening hardware and seat belt anchorages (seat belt and tether belt system) are used in accordance with FMVSS 209 and 210.

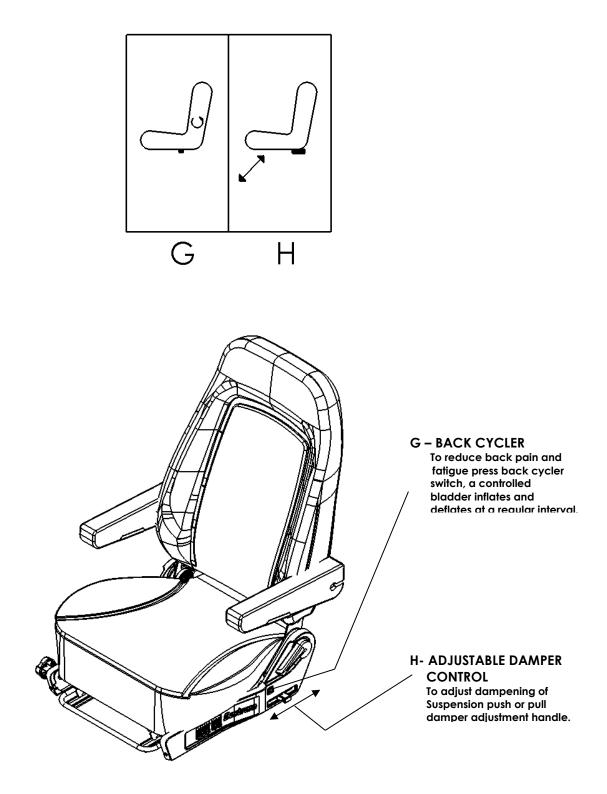
To achieve compliance with FMVSS 207, use only highstrength fasteners and heavy-duty washers, or high-strength flange head bolts when installing the seat assembly



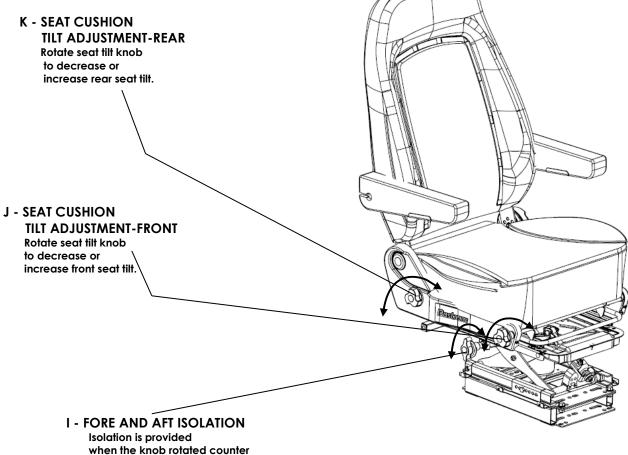
Hold lever to up to adjust seat position forward or backward.

COMFORT ADJUSTMENTS

After installation the following comfort adjustments can be made to ensure the best performance.



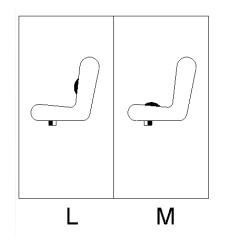
EAT CUSHION EAT CUSHION Image: Construction of the construction of the sect filt Knob

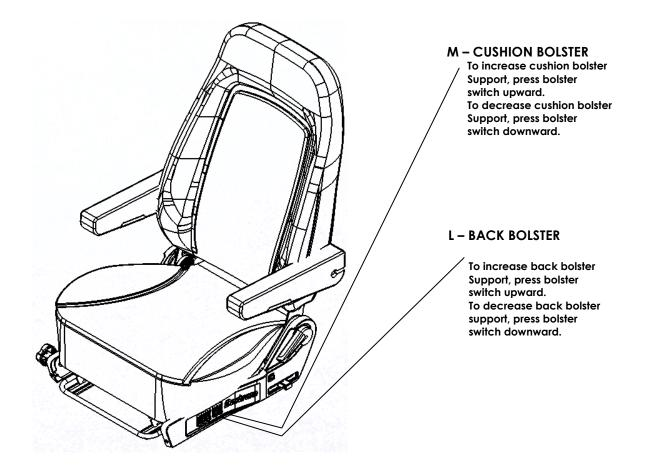


clock direction

COMFORT ADJUSTMENTS

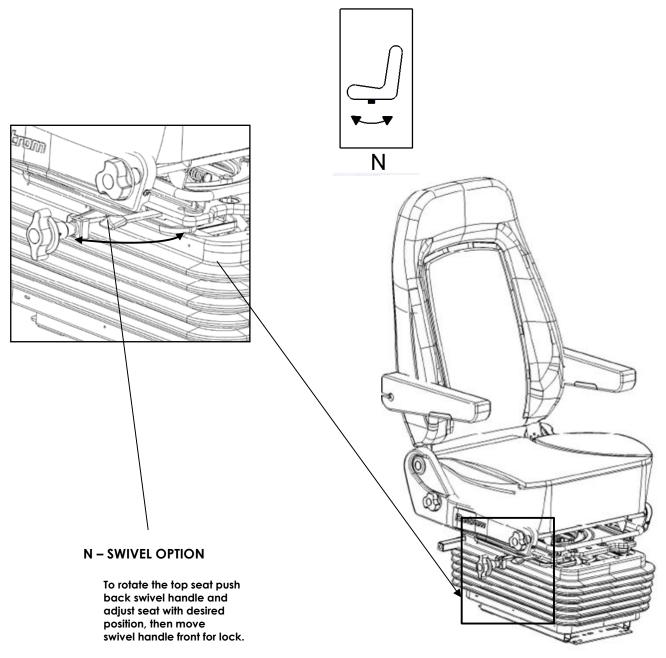
After installation the following comfort adjustments can be made to ensure the best performance.





BOSTROM WIDE RIDE II SEAT SWIVEL OPERATION

▲ WARNING THE SWIVEL FEATURE OF THIS SEAT IS INTENDED SOLELY FOR OPERATION WHEN THE VEHICLE IS NOT IN MOTION. WHEN THE VEHICLE IS MOVING, THE SEAT MUST BE LOCKED IN THE FORWARD FACING POSITION AND THE SEAT BELT WORN FOR MAXIMUM OCCUPANT SAFETY.

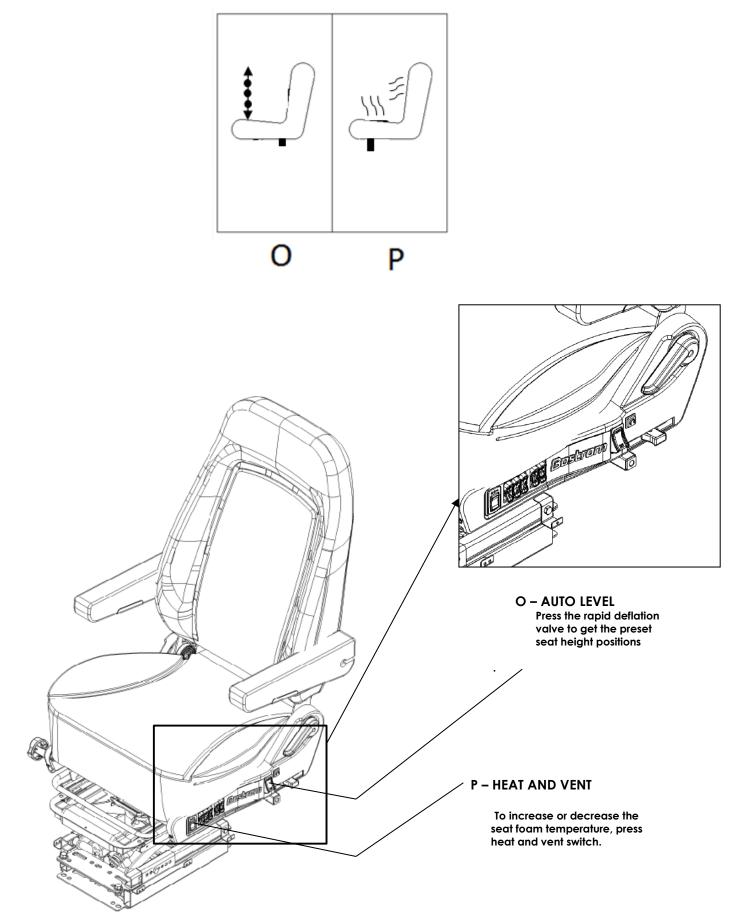


SWIVEL OPERATION SEQUENCE SUMMARY

- 1. OUTBOARD ARMREST DOWN
- 2. BACK NEAR VERTICAL POSITION
- 3. ADJUST FORE/AFT AS REQUIRED
- 4. CHECK ARM AND BACK CLEARANCE
- 5. READJUST SEAT AND BACK AS DESIRED

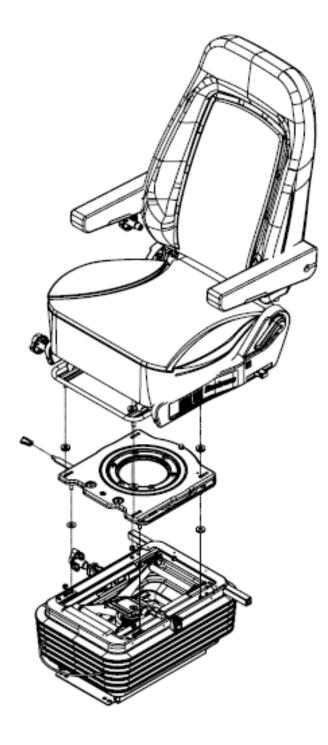
COMFORT ADJUSTMENTS

After installation the following comfort adjustments can be made to ensure the best performance.

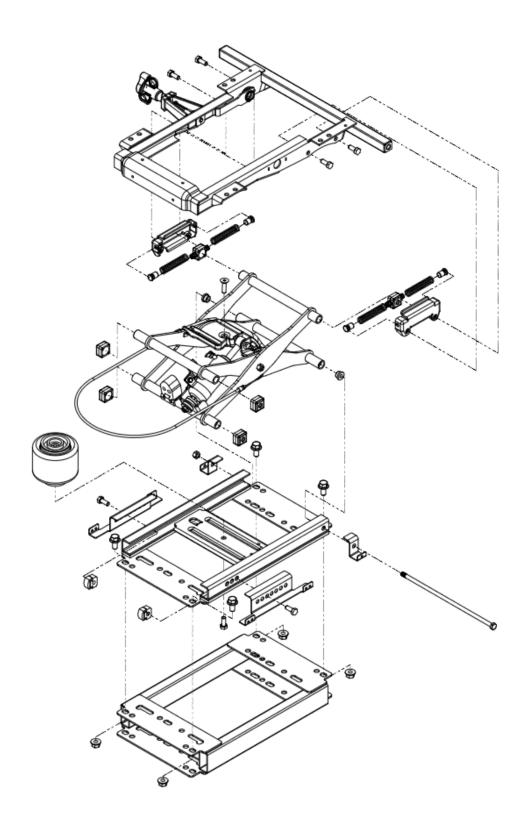


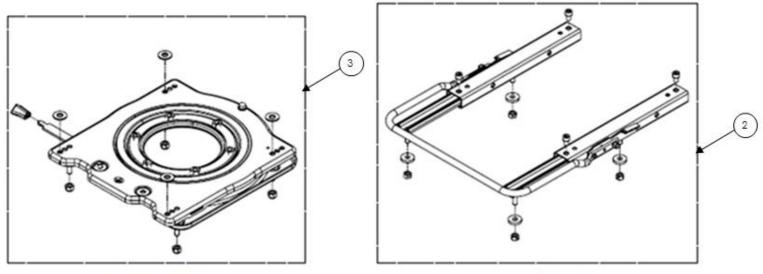
BOSTROM WIDE RIDE II

SWIVEL ASSEMBLY-EXPLODE VIEW



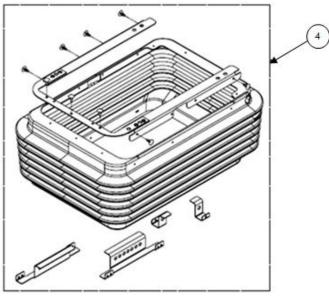
BOSTROM WIDE RIDE II SUSPENSION ASSEMBLY-EXPLODE VIEW



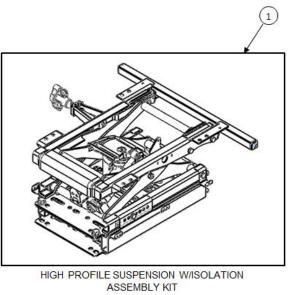


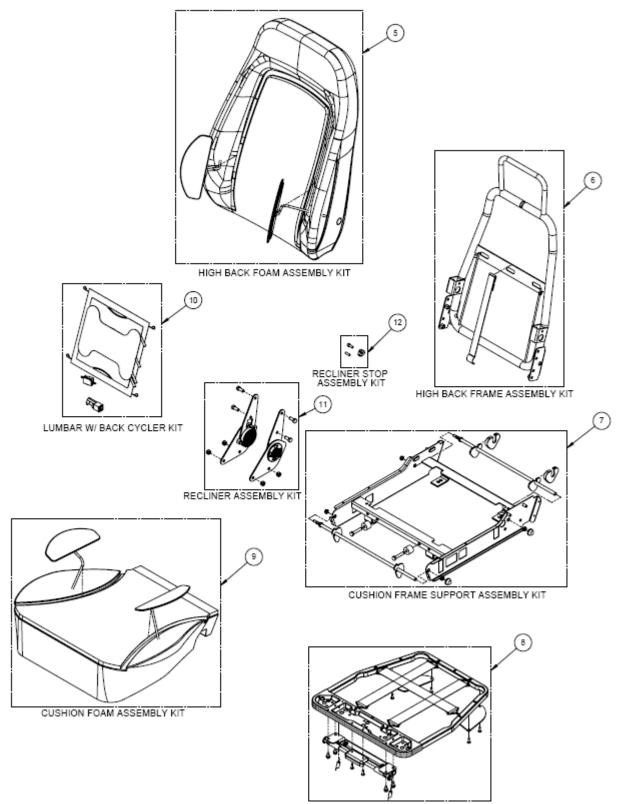
SWIVEL ASSEMBLY KIT

TRACK ASSEMBLY KIT

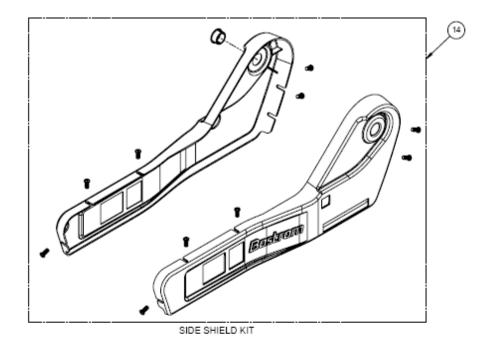


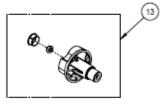
SUSPENSION COVER KIT



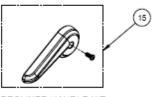


CUSHION FRAME ASSEMBLY KIT

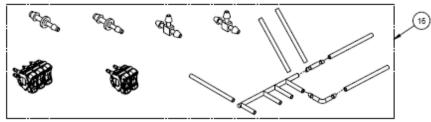




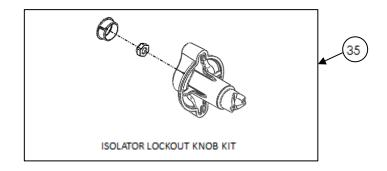
TILT KNOB KIT

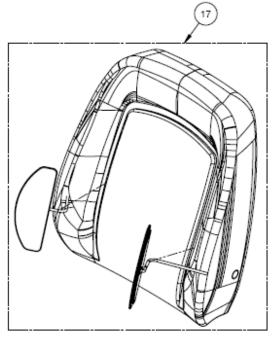


RECLINER HANDLE KIT

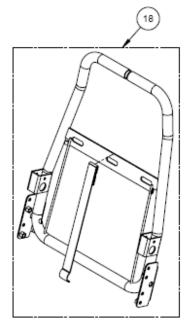


VALVES AND MANIFOLD KIT

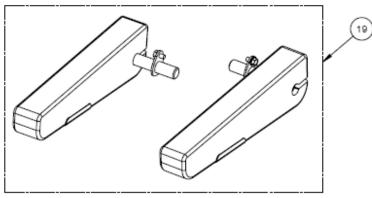




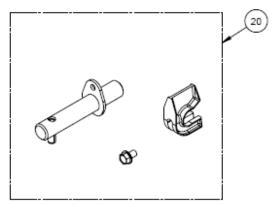
MID BACK FOAM ASSEMBLY KIT



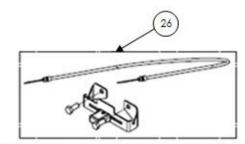
MID BACK FRAME ASSEMBLY KIT



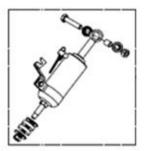
ARMREST ASSEMBLY KIT



ARMREST ATTACHMENT HARDWARE KIT



SEAT CONTROL CABLE WITH BRACKET ASSEMBLY KIT

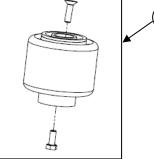


U.S.

SCISSOR AND ISOLATOR ASSEMBLY KIT

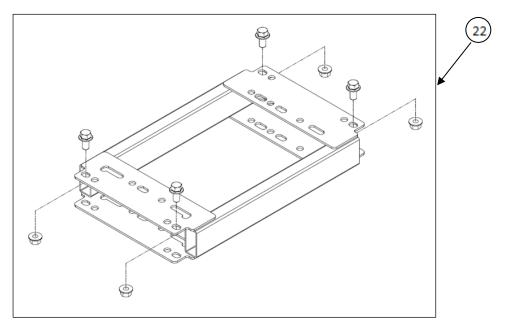
ADJUSTABLE SHOCK ABSORBER ASSEMBLY KIT

24

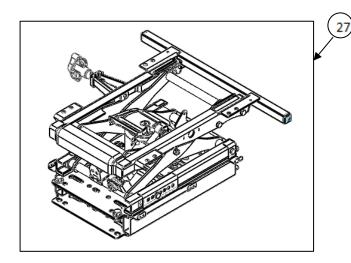


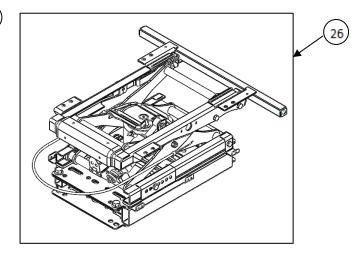
21

AIR SPRING ASSEMBLY KIT



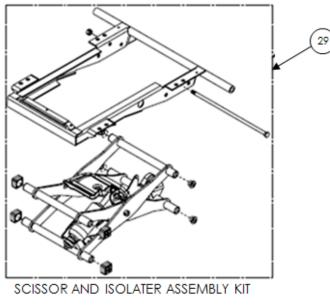
2 INCH RISER ASSEMBLY KIT

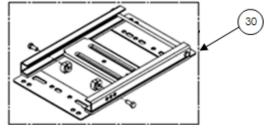




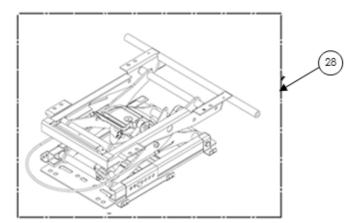
HIGH PROFILE SUSPENSION W/ ISOLATION ASSEMBLY KIT

HIGH PROFILE SUSPENSION W/O ISOLATION ASSEMBLY KIT





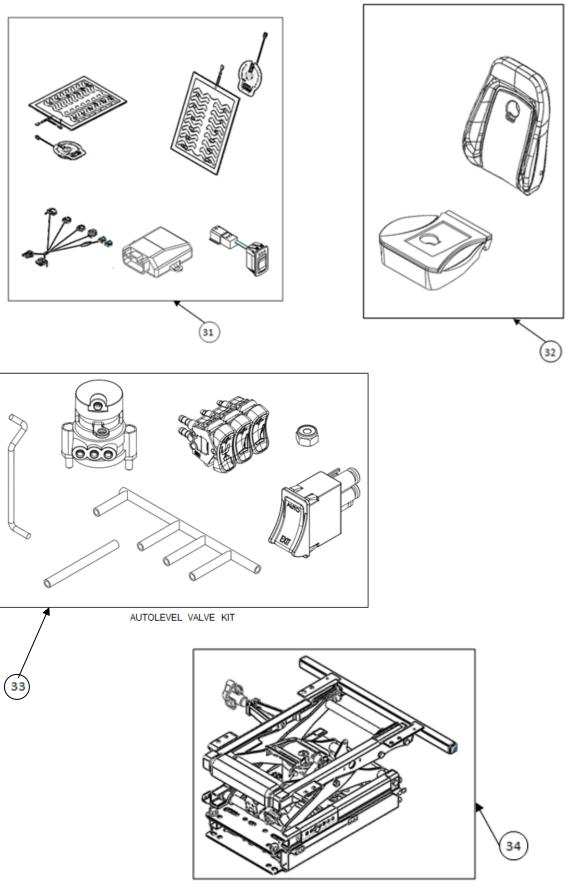
LOW BASE PLATE ASSEMBLY KIT



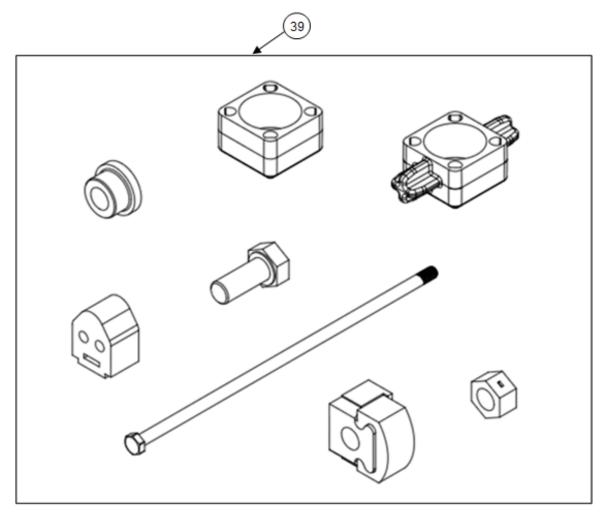
LOW PROFILE SUSPENSION W/O ISOLATION ASSEMBLY KIT

HEAT AND VENT ASSEMBLY KIT

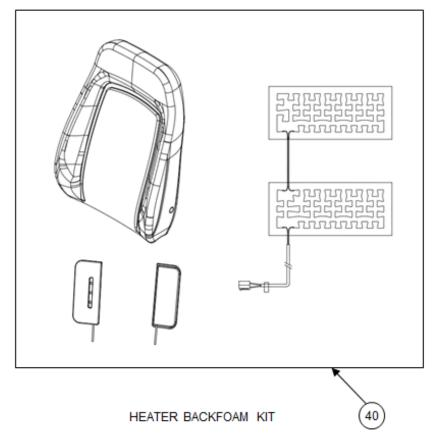
WRII HEAT/VENT FOAM KIT

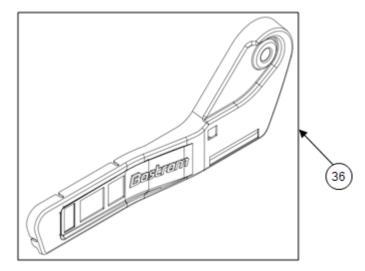


SUS AY WR2 HIPRO AUTO LEV

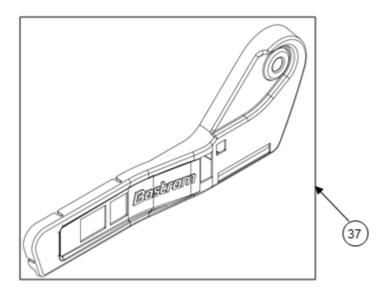


WIDE RIDE 2 SUSPENSION HARDWARE KIT

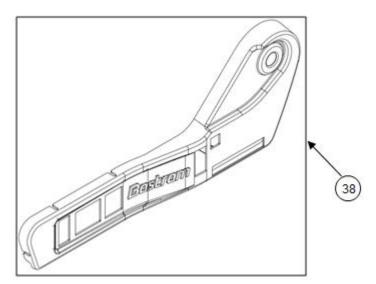




HEAT/VENT SIDE SHIELD KIT



AUTOLEVEL SIDE SHIELD KIT



SIDE SHIELD HEAT/VENT- AUTOLEVEL

| | ILLUSIKATED PARTS DREANDOW | / I N |
|----------|--|-----------------|
| ITEM NO. | DESCRIPTION | PART NUMBER |
| 1 | HIGH PROFILE SUSPENSION W/ ISOLATION ASSEMBLY KIT | 2421700-001 |
| 2 | TRACK ASSEMBLY KI | 6222288-001 |
| 3 | DRIVER/PASSENGER SWIVEL ASSEMBLY KIT | 6222289-001/002 |
| 4 | SUSPENSION COVER KIT | 6222290-001 |
| 5 | HIGH BACK FOAM ASSEMBLY KIT | 6224840-XXX |
| 6 | HIGH BACK FRAME ASSEMBLY KIT | 6222291-001 |
| 7 | CUSHION FRAME SUPPORT ASSEMBLY KIT | 6222292-001 |
| 8 | CUSHION FRAME ASSEMBLY KIT | 6222293-001 |
| 9 | CUSHION FOAM ASSEMBLY KIT | 6224725-XXX |
| 10 | LUMBAR W/ BACK CYCLER KIT | 6222294-001 |
| 11 | RECLINER ASSEMBLY KIT | 6222295-001 |
| 12 | RECLINER STOP ASSEMBLY KIT | 6222296-001 |
| 13 | TILT KNOB KIT | 6222297-001 |
| 14 | SIDE SHIELD KIT | 6222298-001 |
| 15 | RECLINER HANDLE KIT | 6204484-001 |
| 16 | VALVES AND MANIFOLD KIT | 6222299-001 |
| 17 | MID BACK FOAM ASSEMBLY KIT | 6224841-XXX |
| 18 | MID BACK FRAME ASSEMBLY KIT | 6222316-001 |
| 19 | ARMREST ASSEMBLY KIT | 1234480-XXX |
| 20 | ARMREST ATTACHMENT HARDWARE KIT | 6222117-001 |
| 21 | SCISSOR AND ISOLATOR ASSEMBLY KIT | 6222315-001 |
| 22 | 2 INCH RISER ASSEMBLY KIT | 6222319-001 |
| 23 | ADJUSTABLE SHOCK ABSORBER ASSEMBLY KIT | 6222311-001 |
| 24 | AIR SPRING ASSEMBLY KIT | 6222318-001 |
| 25 | SEAT CONTROL CABLE WITH BRACKET ASSEMBLY KIT | 6222312-001 |
| 26 | HIGH PROFILE SUSPENSION W/O ISOLATION ASSEMBLY KIT | 2421701-001 |
| 27 | LOW PROFILE SUSPENSION W/ ISOLATION ASSEMBLY KIT | 2321263-001 |
| 28 | LOW PROFILE SUSPENSION W/O ISOLATION ASSEMBLY KIT | 2321264-001 |
| 29 | SCISSOR AND NON ISOLATOR ASSEMBLY KIT | 6222313-001 |
| 30 | LOW BASE PLATE ASSEMBLY KIT | 6222314-001 |
| 31 | HEAT AND VENT ASSEMBLY KIT | 6222327-001 |
| 32 | WRII HEAT/VENT FOAM KIT | 6222342-001 |
| 33 | AUTOLEVEL VALVE KIT | 6222343-001 |
| 34 | SUS AY WR2 HIPRO AUTO LEV | 2421700-002 |
| 35 | ISOLATOR LOCKOUT KNOB KIT | 6222328-001 |
| 36 | HEAT/VENT SIDE SHIELD KIT | 6204801-004 |
| 37 | AUTOLEVEL SIDE SHIELD KIT | 6204801-005 |
| 38 | SIDE SHIELD HEAT/VENT- AUTOLEVEL KIT | 6204801-006 |
| 39 | WIDE RIDE 2 SUSPENSION HARDWARE KIT | 6222340-001 |
| 40 | HEATER BACKFOAM KIT | 622339-XXX |
| | | |